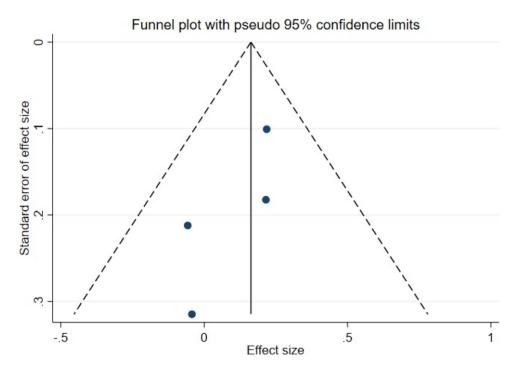
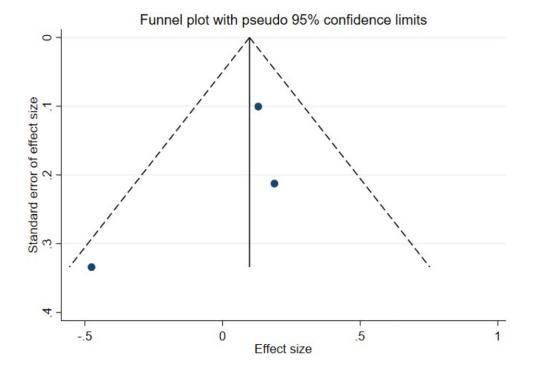
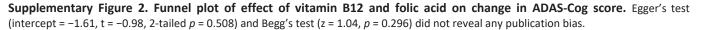
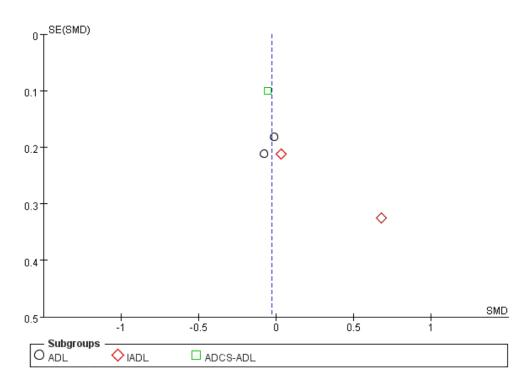
## **SUPPLEMENTARY FIGURES**



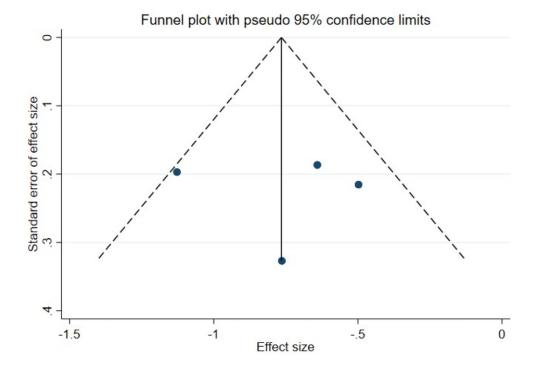
Supplementary Figure 1. Funnel plot of effect of vitamin B12 and folic acid on change in MMSE score. Egger's test (intercept = -1.38, t = -1.84, 2-tailed p = 0.207) and Begg's test (z = 1.02, p = 0.308) did not reveal any publication bias.







Supplementary Figure 3. Funnel plot of effect of vitamin B12 and folic acid on change in daily life functions.



**Supplementary Figure 4. Funnel plot of effect of vitamin B12 and folic acid on change in blood homocysteine level.** Egger's test (intercept = 0.48, t = 0.11, 2-tailed p = 0.921) and Begg's test (z = -0.34, p = 1.00) did not reveal any publication bias.