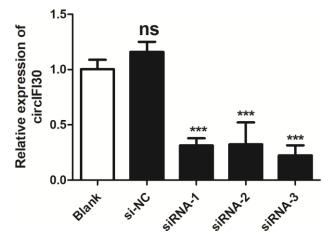
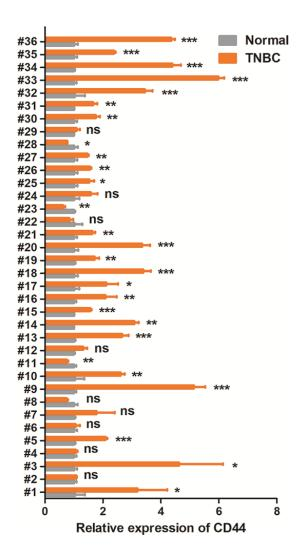
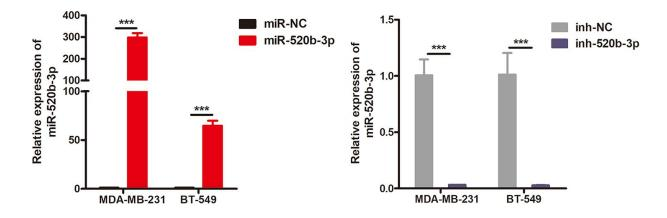
SUPPLEMENTARY FIGURES



Supplementary Figure 1. The efficiency of circlFI30 siRNA was evaluated by qRT-PCR.



Supplementary Figure 2. Relative expression of CD44 in TNBC tissues and adjacent non-tumor tissues was detected by qRT-PCR.



Supplementary Figure 3. The miR-520b-3p expression level was determined in TNBC cells transfected with miR-520b-3p mimics and miR-520b-3p inhibitors by qRT-PCR.