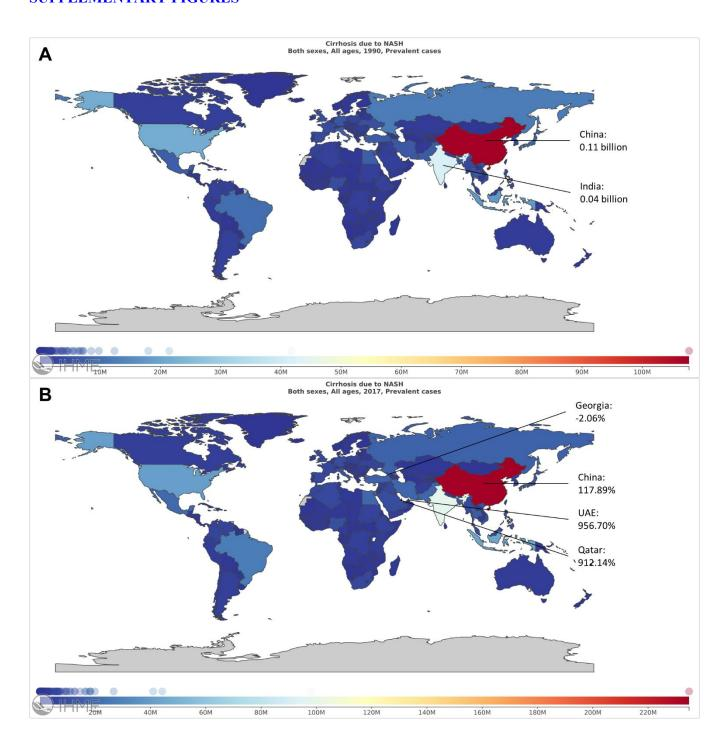
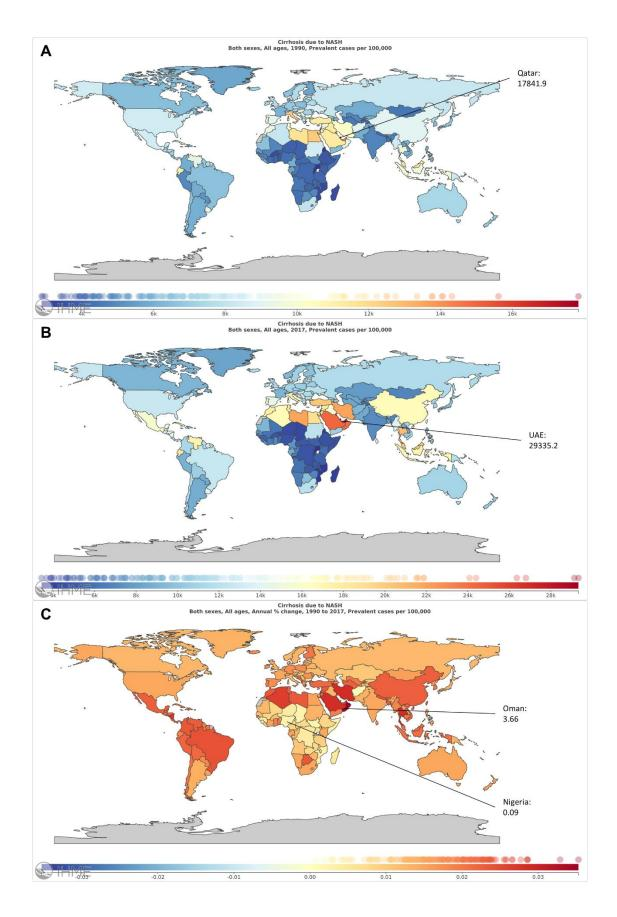
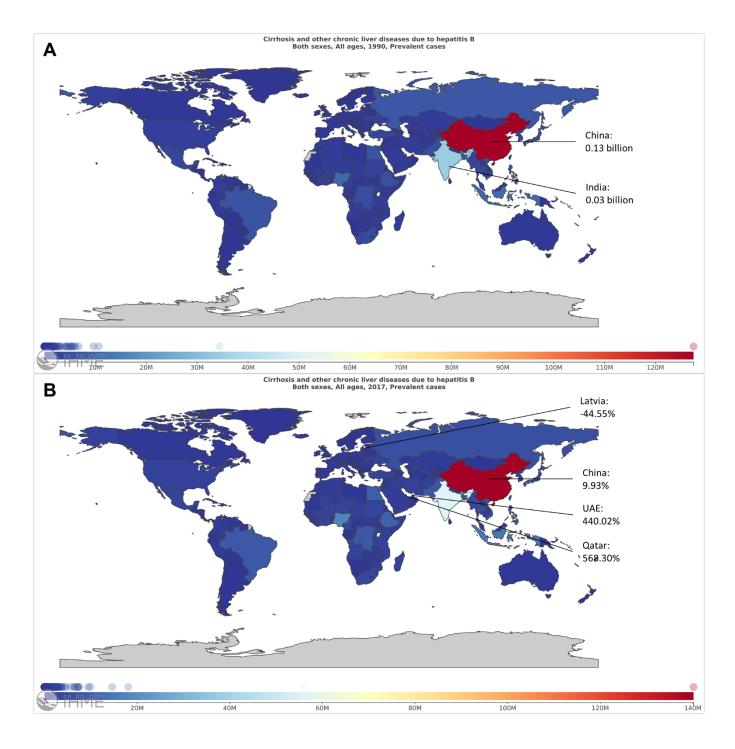
## **SUPPLEMENTARY FIGURES**



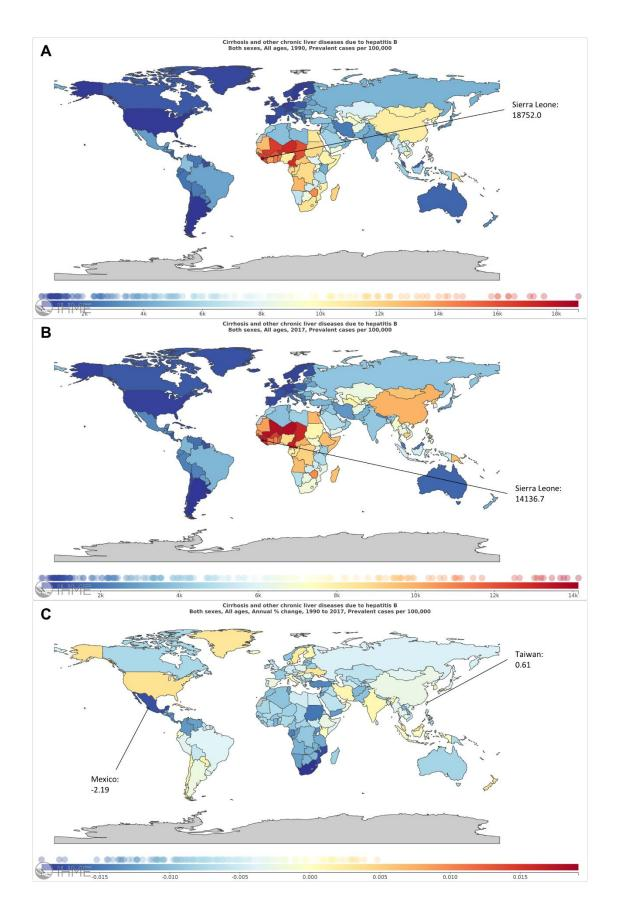
**Supplementary Figure 1. The worldwide prevalence cases of liver cirrhosis caused by HBV in countries.** (A) The worldwide prevalence cases of liver cirrhosis caused by HBV in 1990. (B) The worldwide prevalence cases of liver cirrhosis caused by HBV in 2017.



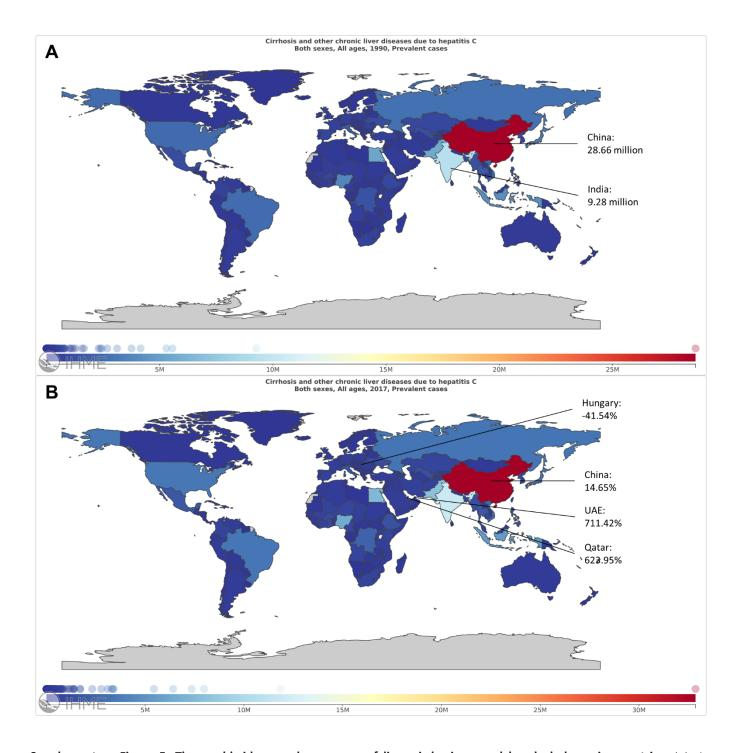
**Supplementary Figure 2. The global burden of liver cirrhosis caused by HBV in countries.** (A) The ASR of liver cirrhosis caused by HBV in 1990. (B) The ASR of liver cirrhosis caused by HBV in 2017. (C) The EAPC of liver cirrhosis caused by HBV from 1990 to 2017.



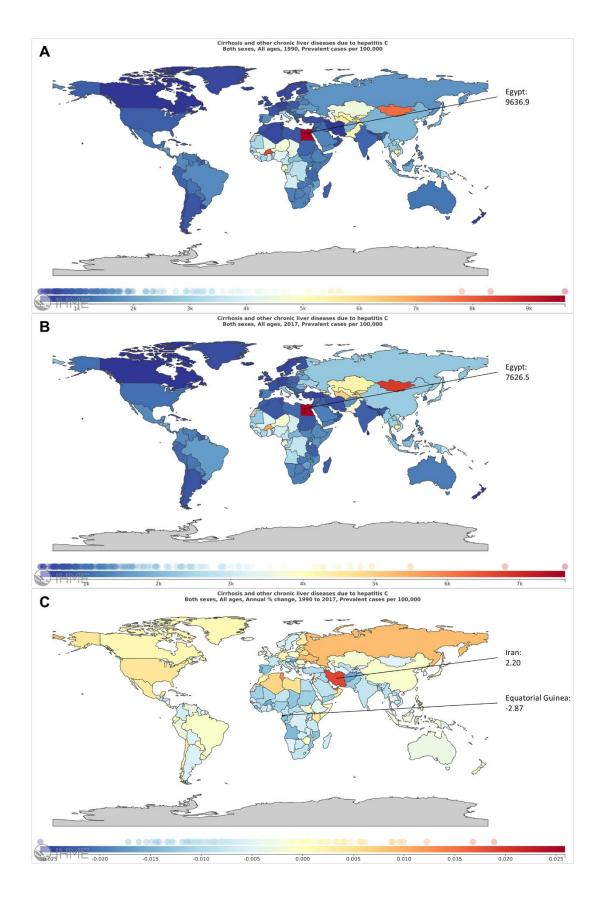
**Supplementary Figure 3. The worldwide prevalence cases of liver cirrhosis caused by HCV in countries.** (A) The worldwide prevalence cases of liver cirrhosis caused by HCV in 1990. (B) The worldwide prevalence cases of liver cirrhosis caused by HCV in 2017.



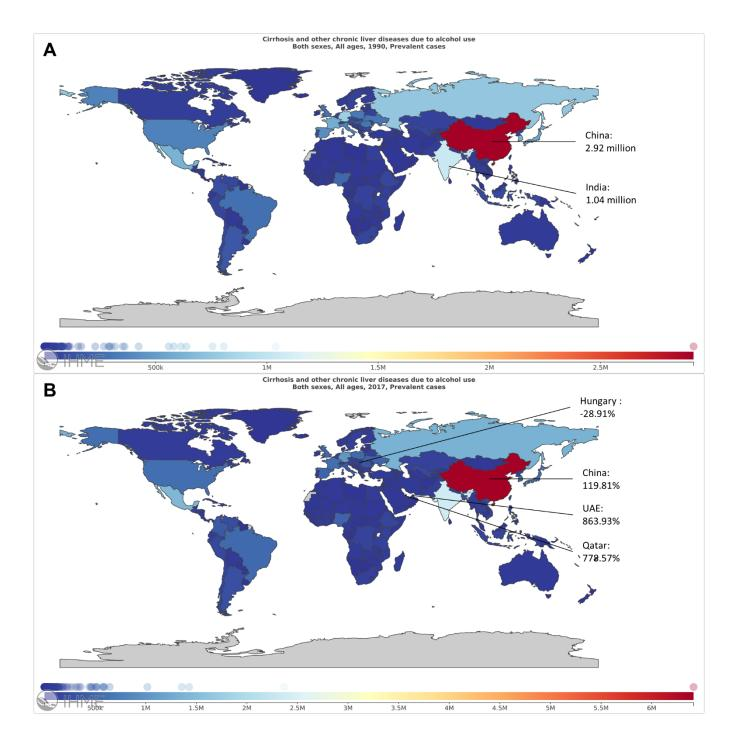
**Supplementary Figure 4. The global burden of liver cirrhosis caused by HCV in countries.** (A) The ASR of liver cirrhosis caused by HCV in 1990. (B) The ASR of liver cirrhosis caused by HCV in 2017. (C) The EAPC of liver cirrhosis caused by HCV from 1990 to 2017.



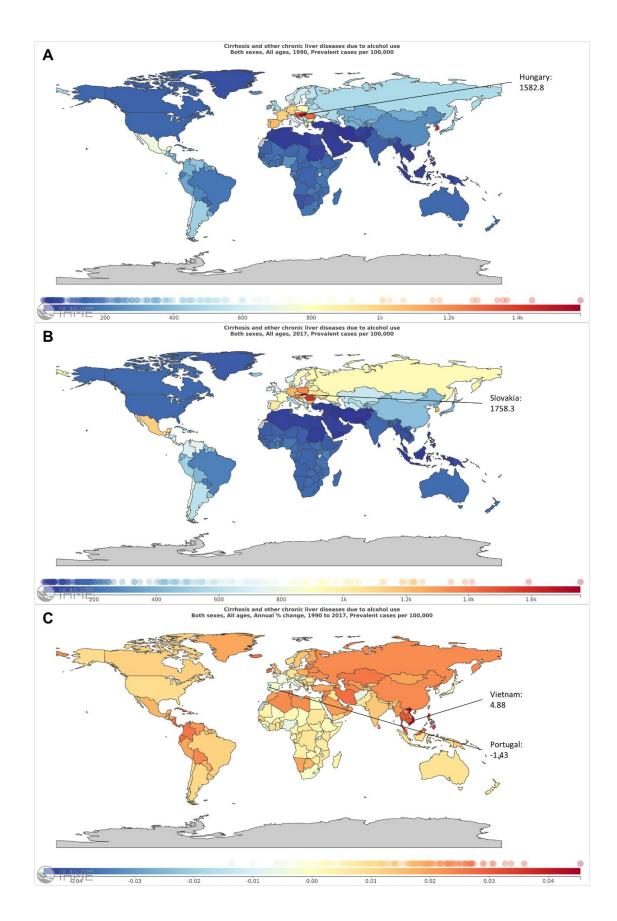
Supplementary Figure 5. The worldwide prevalence cases of liver cirrhosis caused by alcohol use in countries. (A) The worldwide prevalence cases of liver cirrhosis caused by alcohol use in 1990. (B) The worldwide prevalence cases of liver cirrhosis caused by alcohol use in 2017.



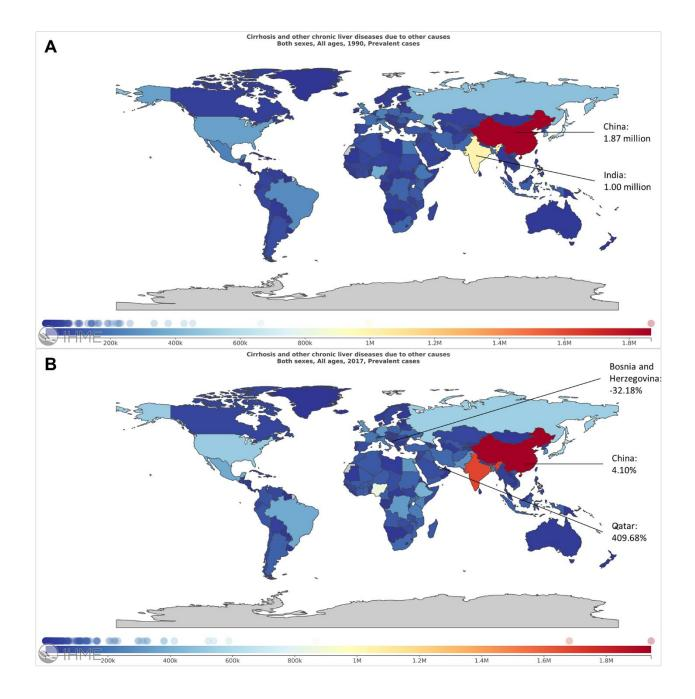
Supplementary Figure 6. The global burden of liver cirrhosis caused by alcohol use in countries. (A) The ASR of liver cirrhosis caused by alcohol use in 1990. (B) The ASR of liver cirrhosis caused by alcohol use in 2017. (C) The EAPC of liver cirrhosis caused by alcohol use from 1990 to 2017.



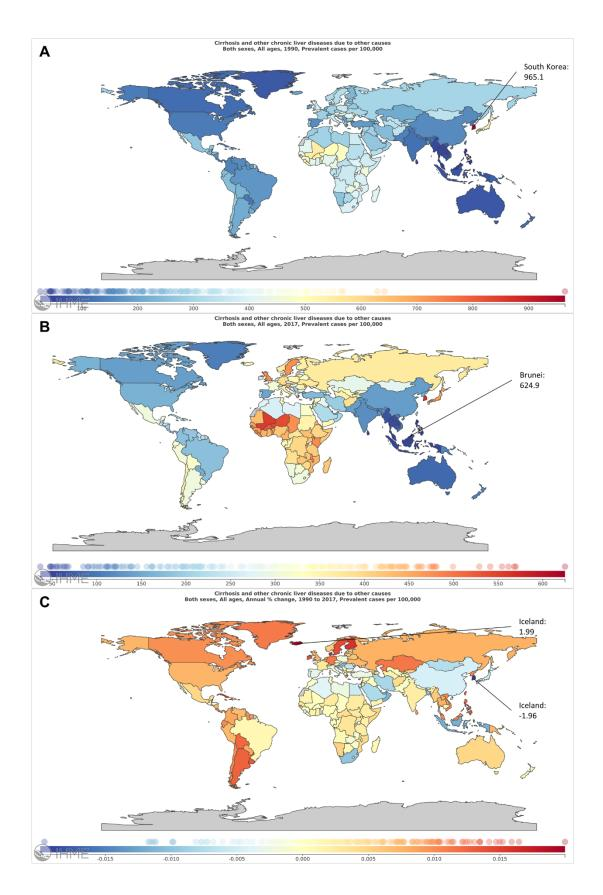
**Supplementary Figure 7. The worldwide prevalence cases of liver cirrhosis caused by NASH in countries.** (A) The worldwide prevalence cases of liver cirrhosis caused by NASH in 1990. (B) The worldwide prevalence cases of liver cirrhosis caused by NASH in 2017.



**Supplementary Figure 8. The global burden of liver cirrhosis caused by NASH in countries.** (A) The ASR of liver cirrhosis caused by NASH in 1990. (B) The ASR of liver cirrhosis caused by NASH in 2017. (C) The EAPC of liver cirrhosis caused by NASH from 1990 to 2017.



Supplementary Figure 9. The worldwide prevalence cases of liver cirrhosis caused by other causes in countries. (A) The worldwide prevalence cases of liver cirrhosis caused by other causes in 1990. (B) The worldwide prevalence cases of liver cirrhosis caused by other causes in 2017.



Supplementary Figure 10. The global burden of liver cirrhosis caused by other causes in countries. (A) The ASR of liver cirrhosis caused by other causes in 1990. (B) The ASR of liver cirrhosis caused by other causes in 2017. (C) The EAPC of liver cirrhosis caused by other causes from 1990 to 2017.