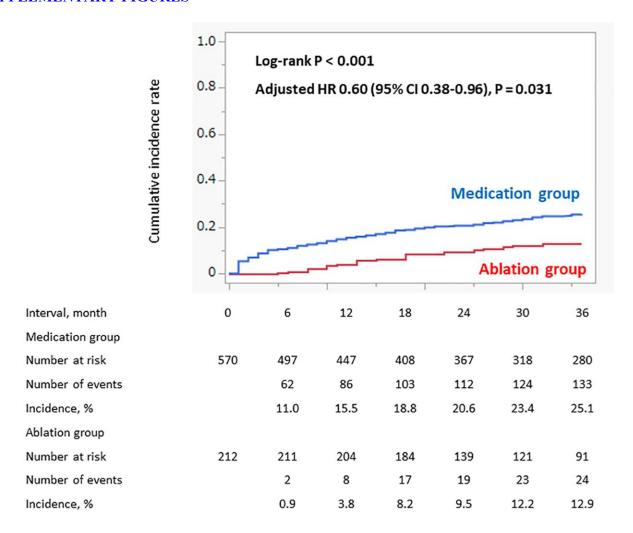
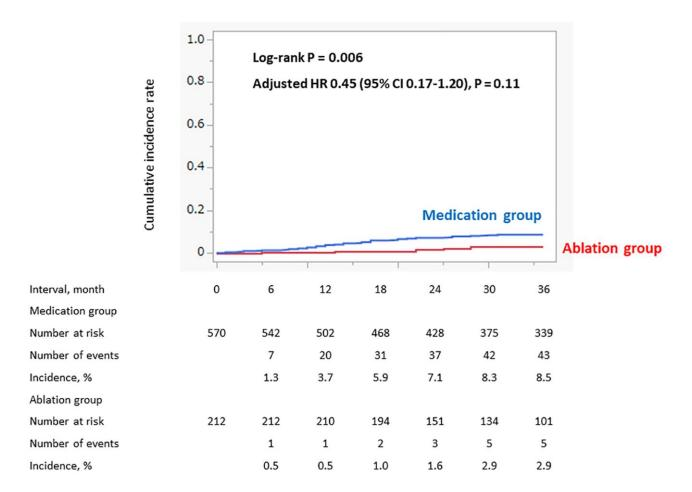
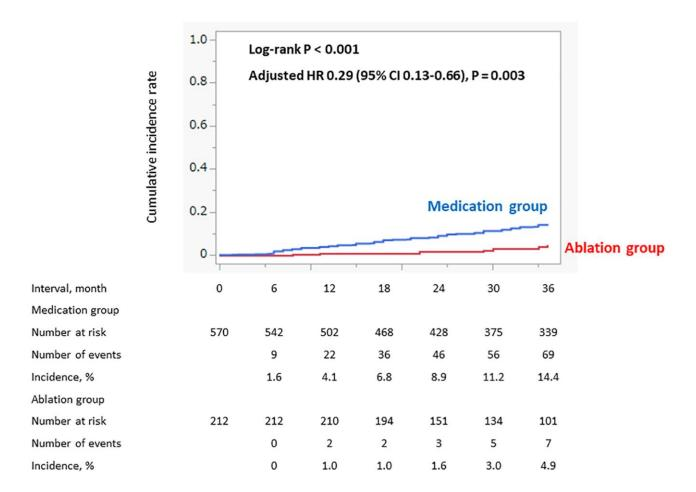
## **SUPPLEMENTARY FIGURES**



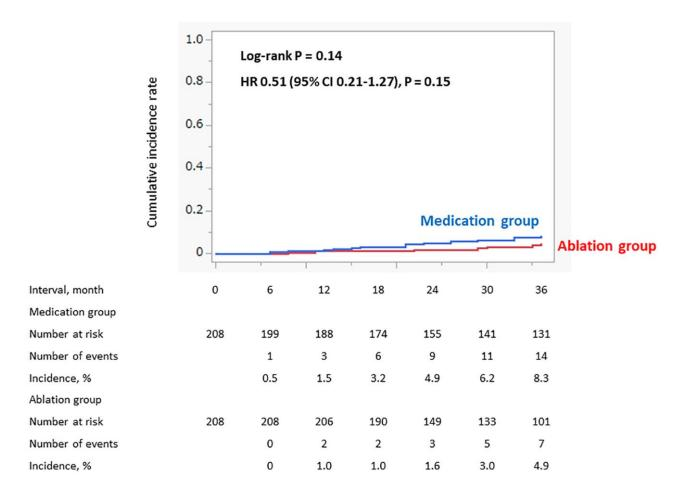
**Supplementary Figure 1. Incidence of cardiovascular events (original total cohort).** The incidence of cardiovascular events within 3 years was significantly lower in the Ablation group than Medication group.



**Supplementary Figure 2. Incidence of cardiovascular death (original total cohort).** The incidence of cardiovascular death within 3 years was significantly lower in the Ablation group than Medication group.



**Supplementary Figure 3. Incidence of non-cardiovascular death (original total cohort).** The incidence of non-cardiovascular death within 3 years was significantly lower in the Ablation group than Medication group.



**Supplementary Figure 4. Incidence of non-cardiovascular death (propensity score matched cohort).** The incidence of non-cardiovascular death within 3 years was similar between the Ablation and Medication groups.